



**Flash Cards** 

RAINBOW OF EDUCATION

4.








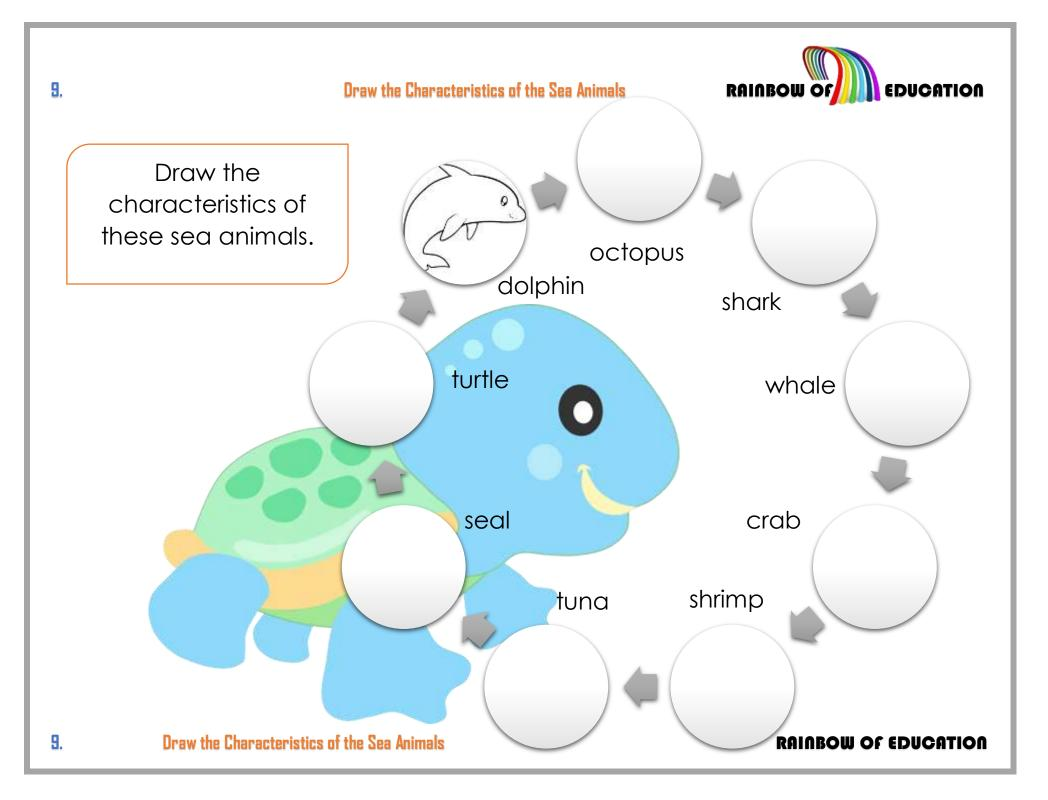


## **Read and match, Sea Animals**

- I am a very large mammal.I breathe air through a hole ( at the top of my head.
- 2. I am a sea creature with a soft oval body and eight tentacles.
- 3. My round, flat body is covered by a shell and I have 5 pairs of legs. My flesh is eaten as food.
- 4. I am a large fish with sharp teeth and a pointed fin on my back.
- 5. I have a thick shell covering my body. I can move my head and legs into the shell for protection.
- 6. I live partly in the sea and partly on land or on the ice.I'm a mammal and like to eat fish.
- 7. I'm a cute sea mammal with a long pointed nose. I have a smooth, soft grey skin.
- 8. I'm a large fish that lives in warm seas. People eat my flesh.



**Read and match** 



Card Game Explained



Bonus, Animal Card Game

What to do:

1. Cut out the cards

How to play:

- 2. Have groups of three to four students play the game.
- 3. Give each student eight or six cards.
- 4. The one who gets the "starting card" puts his card on the table and reads the question aloud.
- 5. The student with the card that has the answer puts it down on the table (like in a domino game) but the card is placed below the first card.
- 6. The student then reads the new question and the student with the correct answer places this card on the desk.
- 7. And so it goes...

PS: Notice that the starting card has the answer of the question on the last card to be placed on the table.


1

2

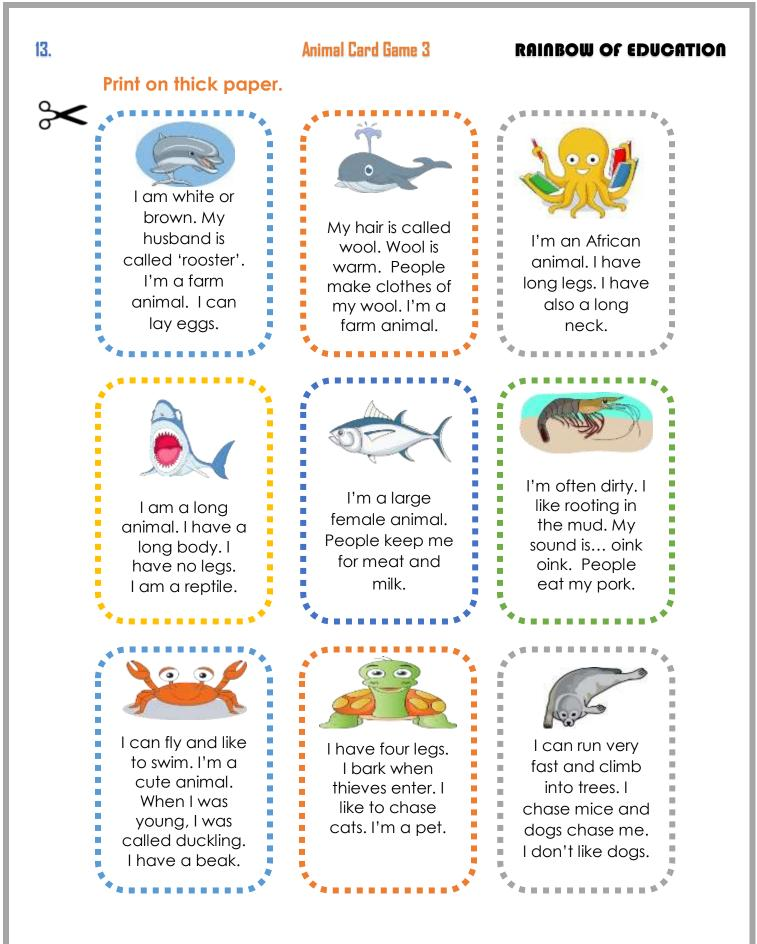
10.



**Animal Card Game 1** 



Card game 2



Animal Card Game 3